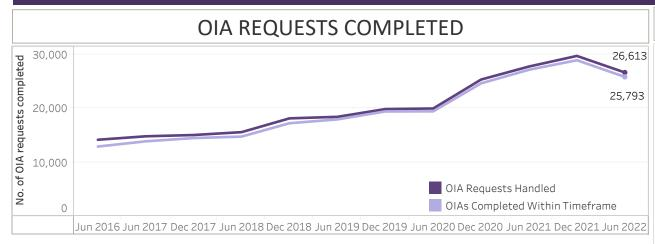
OIA STATISTICS SUMMARY

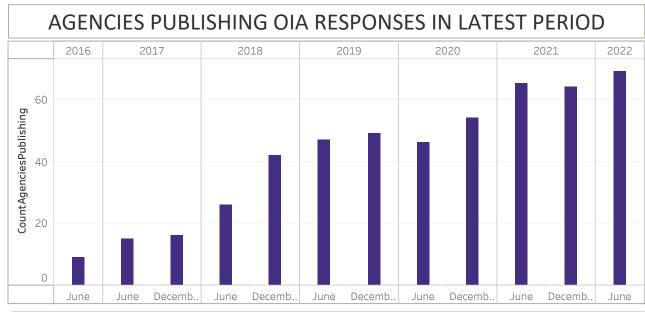
January - June 2022

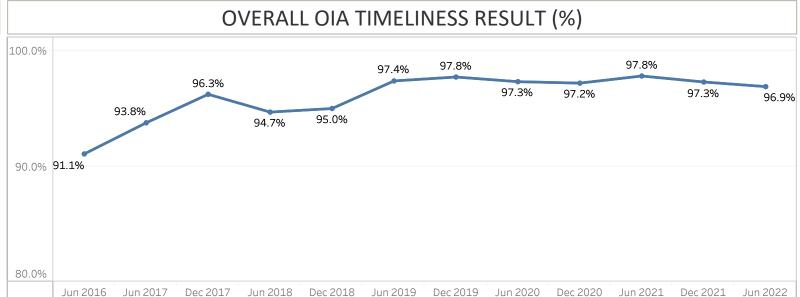


HIGH LEVEL RESULTS

- 26,613 OIA requests were completed in the six months to June 2022.
- 25,793 (96.9%) OIA requests were completed within legislated timeframes.
- 2,712 OIA responses were published during the six months to June 2022.
- New Zealand Police and New Zealand Defence Force are reported separately.

Note: The first two OIA collections covered an annual period (July 2015 to June 2016 and July 2016 to June 2017). The graph above shows a six month cut of the annual information for comparability purposes.





NEW QUESTIONS & SUMMARY - JUNE 2022

	June 2022
OIA Requests Handled	26,613
OIAs Completed Within Timeframe	25,793
Requests completed within timeframe - percent	96.9%
Days taken to complete - average	12.5

	June 2022
OIA extensions - number	2,271
OIA extensions - percent of total	8.5%
OIA refusals - number	1,702
OIA refusals - percent of total	6.4%
OIA transfers - number	744
OIA transfers - percent of total	2.8%

OIA TIMELINESS RESULT (%) BY AGENCY TYPE												
Agency Type	June 2016	June 2017	December 2017	June 2018	December 2018	June 2019	December 2019	June 2020	December 2020	June 2021	December 2021	June 2022
Public Service Departments	90.9%	93.2%	94.6%	96.1%	97.1%	97.3%	97.7%	96.2%	96.0%	96.9%	96.4%	96.2%
Statutory Crown entities - District Health Boards (DHB)	79.7%	85.2%	95.9%	90.7%	93.7%	94.1%	96.3%	92.5%	88.5%	90.4%	92.6%	89.9%
Other Crown Entities	94.9%	96.6%	98.3%	94.1%	92.6%	98.3%	98.2%	99.2%	99.5%	99.4%	99.1%	98.8%
OVERALL OIA TIMELINESS RESULT (%)	91.1%	93.7%	96.3%	94.7%	95.0%	97.4%	97.8%	97.3%	97.2%	97.8%	97.3%	96.9%

Note: The first two OIA collections covered an annual period (July 2015 to June 2016 and July 2016 to June 2017). The graph and table above show a six month cut of the annual information for comparability purposes.